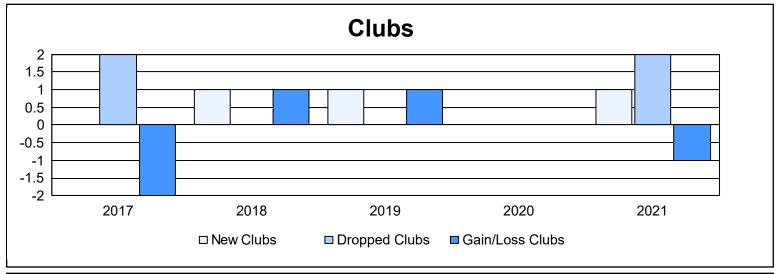
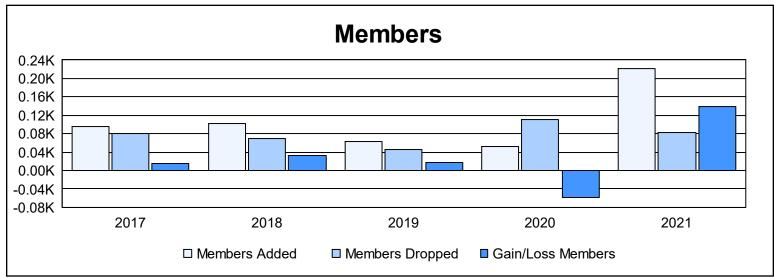
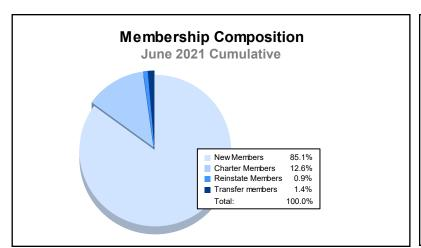
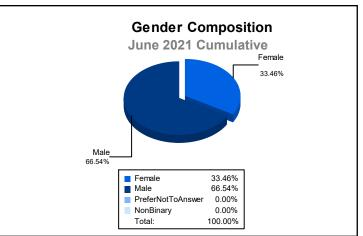
District T 3 As of June 2021 Cumulative

Year	New Clubs	Dropped Clubs	Gain/ Loss Clubs	New Members	Charter Members	Reinstate Members	Transfer Members	Total Member Added	Total Members Dropped	Gain/ Loss Members
2016-2017	0	2	-2	82	2	0	11	95	80	15
2017-2018	1	0	1	67	30	2	3	102	69	33
2018-2019	1	0	1	41	20	3	0	64	46	18
2019-2020	0	0	0	46	0	2	3	51	110	-59
2020-2021	1	2	-1	189	28	2	3	222	82	140
Average	1	1	0	85	16	2	4	107	77	29









MBR0065 Page 2 of 2 6/7/2022 2:06:27PM